# Big Keys Plus

by Greystone Digital

Big Keys ...

Plus Punctuation Keys

Plus Arithmetic Keys

Plus Function Keys

Plus ABC Layout

Plus QWERTY Layout

... with KeyStar Technology

# INFORMATION FOR THE USER

## CONNECTION SUGGESTIONS

To connect the keyboard to the computer, simply unplug the existing keyboard and plug in the Big Keys *Plus* keyboard. Please note that in order to connect your keyboard to a larger (AT type) plug on your computer, you will also need the AT adapter plug that is supplied with your Big Keys *Plus* keyboard.

For ease in alternately connecting your standard keyboard or your Big Keys *Plus* keyboard, it is suggested that you use a keyboard extension cable. In this way, either keyboard can be plugged into the computer without having to reach around to the back of the computer.

# **BIG KEY PLUS ACCESSORIES**

DUAL KEYBOARD ADAPTER
ULTRAFLEX SOFT PROTECTIVE KEYBOARD SKIN
RIGID PLASTIC KEYGUARD
KEYSET - BLACK ON WHITE OR MULTI-COLORED
KEYSET - LOWER CASE COLOR

# **PLUS FEATURES**

#### **PUNCTUATION**



Punctuation marks are easily accessed by holding down the "Shift-Space" bar and pressing the desired punctuation mark indicated in red on the upper row of keys and the arrow keys.

#### **BACKSPACE**



Hold down the "Shift-Space" bar and press the left arrow key for Backspace

#### **FUNCTION KEYS**



This Plus feature lets you access the Function keys F1 - F10. Simply hold down the F key and the numeric row becomes F1 through F10.

#### NO RUN-ON FEATURE

Only one keystroke is sent to the computer for each key depression, sent on release. This feature prevents multiple characters that might occur inadvertently when holding down a key for long periods. Note that using BigKeys Plus with a USB adapter may interfere with this feature!

#### CAPS LOCK FEATURE

As an alternative to holding down the "Shift-Space" bar, the CAPS LOCK key will lock in all shift (red) options as well as upper case.

## ABOUT THE COLORED ABC KEYBOARD

Big Keys *Plus* is designed so that children will have fun using both educational computer programs and games. No longer will they have to hunt for a letter on a strange array of keys with strange symbols. The big keys are perfect for small fingers, and the alphabetic arrangement with vowels all in the color yellow, "R" in red, "G" in green, etc., will accelerate their automatic recognition of letters, and their progress in learning to read.


For even the youngest users, the large keys with large letters will make it easy to type and interact with the computer.

Included on Big Keys *Plus* are 6 of the standard keys: **Caps Lock**, **Ctrl**, **Alt**, **Tab**, **Del**, and **Esc**, for use by adults.


# **ABC - QWERTY OPTION**

Your Big Keys Plus keyboard offers either ABC or QWERTY layouts.





**QWERTY Layout** 




To switch between layouts, the switch on the left, in the bottom of the keyboard,

should be moved, with a pencil tip, toward the lower edge of the keyboard for QWERTY or towards the upper edge for ABC.

(Although the letters on the keycaps will remain the same, the computer will interpret all keystrokes as coming from the alternate keyboard layout.)

For instructions on how to remove keycaps see our web page.



#### ONF-YEAR I IMITED WARRANTY

Greystone Digital warrants the products which it manufactures to be free from defects in materials and workmanship for a period of one year from the date of original retail purchase. Greystone Digital will replace any defective product, provided that the product is returned, shipping prepaid, to Greystone Digital, during the one year warranty period. To obtain a Warranty replacement, contact Greystone Digital for a Return Merchandise Authorization (RMA) and shipping information

This Limited Warranty does not extend to any products which have been damaged as a result of accident, misuse, abuse or as a result of service or modification by anyone other than Greystone Digital. This limited warranty does not extend to the use of this product with any equipment other than the equipment for which it is designed.

#### FCC STATEMENT ON CLASS B CERTIFIED EQUIPMENT

This equipment has been tested and found to comply with the limits for a Class B digital device, pursuant to Part 15 of the FCC Rules. These limits are designed to provide reasonable protection against harmful interference when the equipment is operated in a residential installation. This equipment generates, uses, and can radiate radio frequency energy and if not installed and used in properly, that is, in accordance with the manufacturer's instructions, may cause harmful interference to radio communications. If this equipment does cause harmful interference to radio or television reception, which can be determined by turning the equipment on and off, the user is encouraged to try to correct the interference by one or more of the following measures:

- Reorient or relocate the receiving antenna.
- Increase the separation between the equipment and receiver.
- Connect the equipment into an outlet on a circuit different from that to which the receiver is connected.
- Consult the dealer or an experienced radio / TV technician for help.

#### Notice:

- The changes or modifications not expressly approved by the party responsible for compliance could void the user's authority to operate the equipment.
- 2. Shielded interface cables must be used in order to comply with the emission limits.

# GREYSTONE DIGITAL P.O. Box 1888, Huntersville NC 28078 USA 1-704-875-3293 www.bigkeys.com

Big Keys *Plus*<sup>™</sup> Greystone Digital Inc.

KeyStar<sup>™</sup>
Jefferson Computer Products

US Patent #D358383

US Patent #4937778